

California State Board of Pharmacy 2720 Gateway Oaks Drive, Suite 100 Sacramento, CA 95833

Phone: (916) 518-3100 Fax: (916) 574-8618

www.pharmacy.ca.gov

Business, Consumer Services and Housing Agency Department of Consumer Affairs Gavin Newsom, Governor



Organizational Development Committee

Seung Oh, Licensee Member, President Maria Serpa, Licensee Member, Vice-President

a. Budget Update and Report

Fiscal Year 2021/2022 (Current Year)

The 2021/22 Fiscal Year (FY) began July 1, 2021. The Board's spending authorization for the year is \$30,599,000, which is an 3% increase from the prior year.

Based on current preliminary budget reports from November 2021, the Board has received \$18,502,700 in revenue originating from the following:

Revenue Sources Table: FY 2021/2022

Source	Amount	Percentage
Licensing	\$17,712,100	96%
Cost Recovery	\$448,300	2%
Citation Fines	\$335,000	2%
Interest	\$7,300	0%

Further, the Board estimates that it has expended \$12,065,600 through November 2021. The largest expenditure categories are detailed below.

Expenditures Table: FY 2021/2022

Source	Amount	Percentage
Personnel	\$7,844,000	65%
Enforcement	\$1,523,800	13%
ProRata	\$2,047,700	17%
Facilities Operations	\$274,800	2%

Fund Condition

Below is a summary of the Analysis of Fund Condition prepared by the department with the November 2021 budget reports. The fund condition reflects a \$2.4M loan to the general fund in FY 2020/21.

Fund Condition Table: FY 2021/2022

Fiscal Year	Fund Balance	Months in Reserve*
2020/2021	\$10,176,000	3.8
2021/2022	\$11,317,000	4.0
2022/2023	\$9,291,000	3.2
2023/2024	\$6,263,000	2.1
2024/2025	\$2,738,000	.90

^{*}Business and Professions Code section 4400 (p) provides that it is the intent of the Legislature that, in setting fees, the Board shall seek to maintain a reserve in the Board's fund equal to approximately one year's operating expenditures.

Attachment 1 includes the Analysis of Fund Condition prepared by the department and detailed budget charts.

b. Board Member Attendance Information and Mail Vote Information

Board Member Attendance Information

Attachment 2 includes a summary of Board member attendance at committee and Board meetings for the first six months FY 2021/22.

Mail Vote Information

As previously mentioned, beginning the first quarter of this current fiscal year, quarterly reporting of member participation in the mail vote process resumed. **Attachment 3** includes member participation in the mail vote process for the first six months of FY 2021/22.

c. Personnel Update

The Board currently has 12 vacant positions detailed below.

- 1 Inspector position
- 4 Licensing positions
- 4 Enforcement positions, including one Chief of Enforcement Position

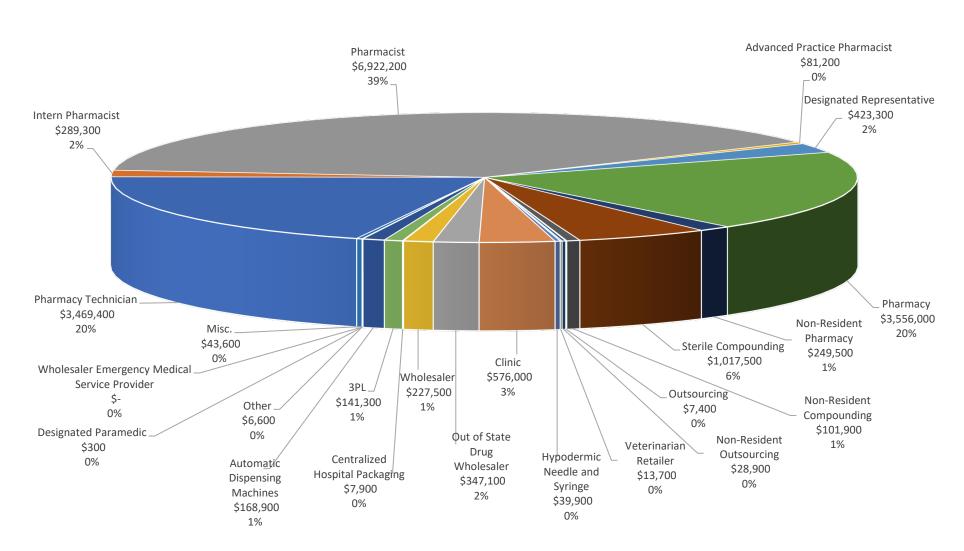
 3 Administration positions, including the Assistant Executive Officer position
d. Future Meeting Dates
Attachment 4 includes the meeting calendar for the remainder of 2022.

0767 - Pharmacy Board Contingent Fund Analysis of Fund Condition (Dollars in Thousands) 2022-23 Governor's Budget with 2021-22 FM 5 Projections	PY 2020-21	CY 2021-22	BY 2022-23	BY +1 2023-24	BY +2 2024-25
BEGINNING BALANCE	\$8,889	\$10,176	\$11,317	\$9,291	\$6,263
Prior Year Adjustment	-\$865	\$0	\$0	\$0	\$0
Adjusted Beginning Balance	\$8,024	\$10,176	\$11,317	\$9,291	\$6,263
REVENUES, TRANSFERS AND OTHER ADJUSTMENTS					
Revenues					
4121200 - Delinquent fees	\$234	\$229	\$240	\$240	\$240
4127400 - Renewal fees	\$27,357	\$28,129	\$27,013	\$27,013	\$27,013
4129200 - Other regulatory fees	\$895	\$912	\$912	\$912	\$912
4129400 - Other regulatory licenses and permits	\$4,337	\$4,078	\$4,015	\$4,015	\$4,015
4135000 - Local Agencies - Miscellaneous Revenue	\$1	\$0	\$0	\$0	\$0
4163000 - Income from surplus money investments	\$66	\$22	\$142	\$93	\$577
4171400 - Escheat of unclaimed checks and warrants	\$79	\$25	\$0	\$0	\$0
4173500 - Settlements and Judgements - Other	\$23	\$6	\$0	\$0	\$0
Totals, Revenues	\$32,992	\$33,401	\$32,322	\$32,273	\$32,757
Loan from the Pharmacy Board Contingent Fund (0767) to the General Fund (0001) per Item 1111-011-0767, Budget Act of 2020	-\$2,400	\$0	\$0	\$0	\$0
Totals, Transfers and Other Adjustments	-\$2,400	\$0	\$0	\$0	\$0
TOTALS, REVENUES, TRANSFERS AND OTHER ADJUSTMENTS	\$30,592	\$33,401	\$32,322	\$32,273	\$32,757
TOTAL RESOURCES	\$38,616	\$43,577	\$43,639	\$41,564	\$39,020
Expenditures:					
1111 Program Expenditures (State Operations)	\$26,102	\$29,722	\$31,755	\$32,708	\$33,689
9892 Supplemental Pension Payments (State Operations)	\$659	\$659	\$659	\$659	\$659
9900 Statewide Pro Rata (State Operations)	\$1,679	\$1,879	\$1,934	\$1,934	\$1,934
7700 Statewide i 10 kata (State Operations)	φ1,077	φ1,077	φ1,734	φ1,754	φ1,754
TOTALS, EXPENDITURES AND EXPENDITURE ADJUSTMENTS	\$28,440	\$32,260	\$34,348	\$35,301	\$36,282
FUND BALANCE Reserve for economic uncertainties	\$10,176	\$11,317	\$9,291	\$6,263	\$2,738
Months in Reserve	3.8	4.0	3.2	2.1	0.9

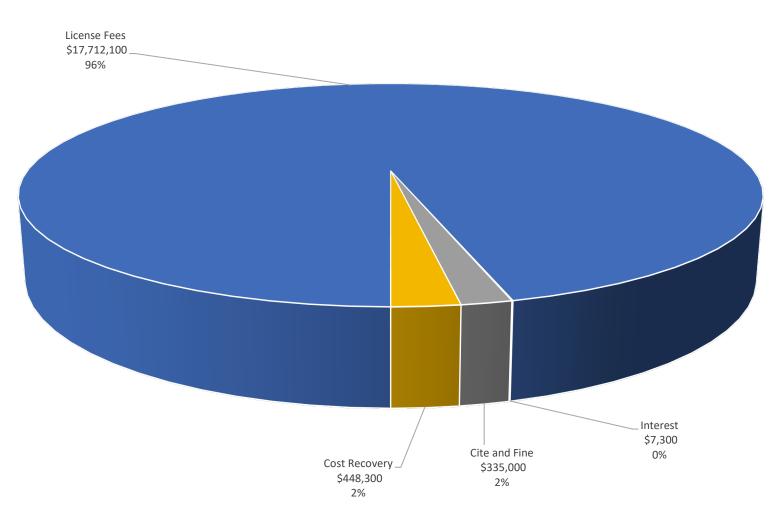
NOTES:

Assumes workload and revenue projections are realized in BY +1 and ongoing. Expenditure growth projected at 3% beginning BY +1. Expenditures General Salary 4.55% increase.

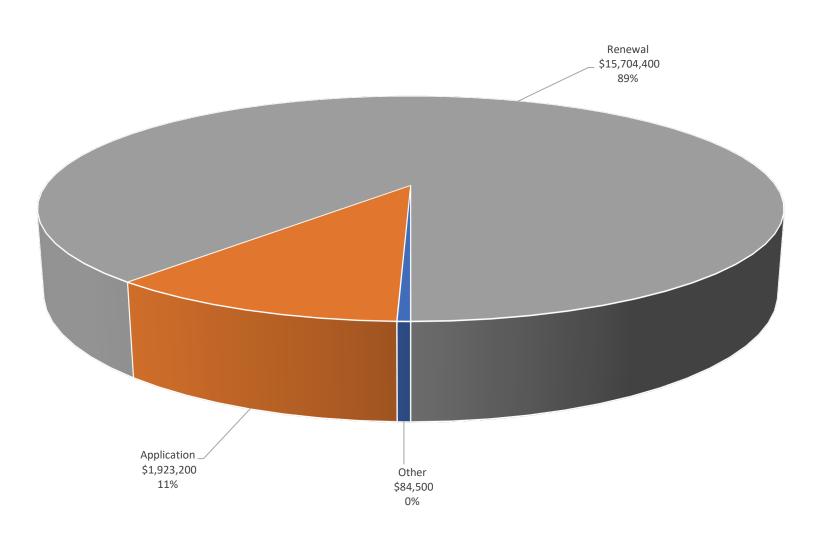
Revenue by Program FY 2021-2022 FM 5 \$17,719,400



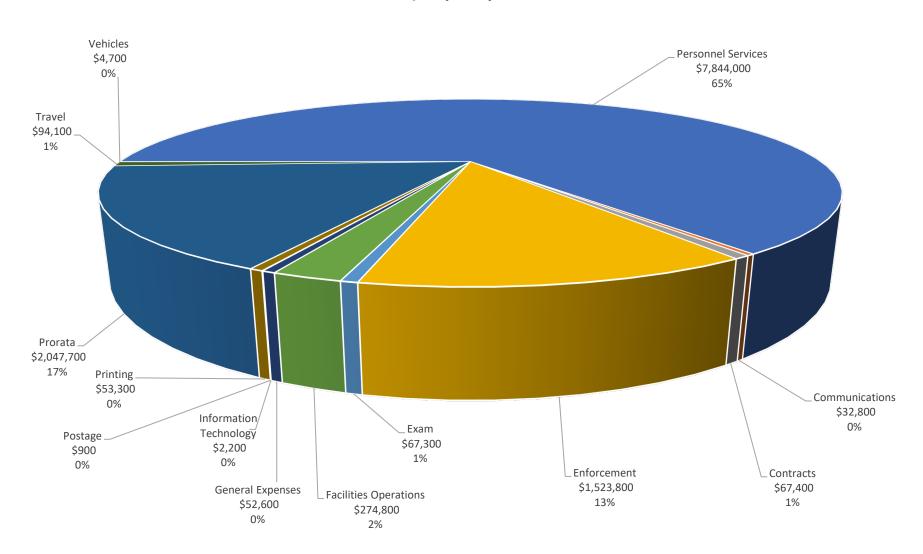
Origin of Revenue FY 2021-2022 FM 05 \$18,502,700



Applications vs. Renewals
FY 2021-2022
FM 05
\$17,712,100



Expenditures FY 2021-2022 FM 5 \$12,065,600



Board Member Attendance

Board Meetings – FY 2021/2022

Board Member	7/28/21	7/29/21	9/3/21 (E)	9/23	10/27	10/28	12/2
Butler	Χ	Χ	X	Х	Χ		Χ
De La Paz	Χ	Χ	Χ	Χ			Χ
Kim	Χ	Χ		Χ		Χ	
Oh	Χ	Χ	Χ	Х	Х	Χ	Χ
Patel	Χ	Χ	Χ	Χ	Х	Χ	Χ
Sanchez	Χ	Χ	Χ	Χ	Χ	Χ	Χ
Serpa	Χ	Χ	Χ	Χ	Χ	Χ	Χ
Thibeau	Χ	Χ	Χ	Χ	Х	Χ	Χ
Veale	Χ	Χ	Χ	Χ	Χ	Χ	Χ
Weisz	Χ	Χ		Χ	Χ	Χ	Χ

E – denotes emergency Board meeting.

Board Member Attendance

Committee Meetings – FY 2021/2022

Communication and Public Education Committee Meetings – FY 2021/2022

Board Member	7/14/21	
Kim	X	
Sanchez	Χ	
Weisz	Χ	

Licensing Committee Meetings – FY 2021/2022

Board Member	7/14/21	10/20/21
Butler	X	X
Oh	X	Х
Patel		X
Veale	Х	Х
Weisz	Х	Х

Enforcement Committee Meetings – FY 2021/2022

Board Member	7/15/21	10/20/21
Oh	X	X
Patel		X
Sanchez		X
Serpa	Х	X
Veale	Χ	X

Board Member Mail Vote Participation for FY 2021/22

Board Member	Oct. 2021 (21)	Nov. 2021 (32)	Dec. 2021 (23)
Butler	20	14	7
De La Paz	21	14	16
Kim	0	0	0
Oh	21	32	23
Patel	21	32	23
Sanchez	12	32	15
Serpa	21	32	23
Thibeau	20	32	23
Veale	21	32	23
Weisz	21	32	22

Board and Committee Meeting Schedule 2022

January 27, 2021 – Medication Error Reduction and Workforce Ad hoc Committee

January 27-28 – Board Meeting

March 9, 2022 – Standard of Care Ad Hoc Committee

March 16, 2022 – Petitioner Board Meeting

April 19, 2022 - Licensing Committee Meeting

April 19, 2022 – Standard of Care Ad Hoc Committee

April 20, 2022 – Enforcement and Compounding Committee

April 20, 2022 – Medication Error Reduction and Workforce Ad Hoc Committee

April 26, 2022 – Legislation and Regulation Committee

April 26, 2022 – Communication and Public Education Committee

April 26-27, 2022 – Board Meeting

June 16, 2022 – Petitioner Board Meeting

July 13, 2022 – Standard of Care Ad Hoc Committee

July 13, 2022 – Medication Error Reduction and Workforce Ad Hoc Committee

July 18, 2022 – Licensing Committee

July 18, 2022 – Legislation and Regulation Committee

July 19, 2022 – Enforcement and Compounding Committee

July 19, 2022 – Communication and Public Education Committee

July 27-28, 2022 – Board Meeting

September 14 – Medication Error Reduction and Workforce Ad Hoc Committee

September 21, 2022 – Petitioner Board Meeting

October 18, 2022 – Licensing Committee Meeting

October 19, 2022 – Enforcement and Compounding Committee Meeting

October 25, 2022 – Standard of Care Ad Hoc Committee

October 25, 2022 – Communication and Public Education Committee

October 25-26, 2022 – Board Meeting

December 14, 2022 – Petitioner Board Meeting