

## California State Board of Pharmacy 2720 Gateway Oaks Drive, Suite 100 Sacramento, CA 95833

Phone: (916) 518-3100 Fax: (916) 574-8618

www.pharmacy.ca.gov





#### Organizational Development Committee

Seung Oh, Licensee Member, President Jessica Crowley, Licensee Member, Vice-President

### a. Budget Report

#### Final Report Fiscal Year 2022/2023

The 2022/23 Fiscal Year (FY) ended June 30, 2023. The Board's spending authorization for the year was \$32,695,000. Final budget figures for the year indicate that the Board received \$36,982,286 in revenue originating from the following:

Revenue Sources Table: FY 2022/2023

Source	Amount	Percentage
Licensing	\$33,103,041	90%
Cost Recovery	\$1,620,672	4%
Citation Fines	\$1,722,044	5%
Interest	\$486,529	1%

Further, the Board estimates it expended \$31,366,5500 during the timeframe. The largest expenditure categories are detailed below.

Expenditures Table: FY 2022/2023

Source	Amount	Percentage
Personnel	\$20,225,000	65%
Pro rata	\$3,863,400	12%
Enforcement*	\$4,253,200	14%
Facilities Operations	\$686,600	2%

<sup>\*</sup>Billing is typically delayed at least one month.

#### Report Fiscal Year 2023/2024

The new fiscal year began July 1, 2023. Although detailed budget information is not yet available, the Board's authorized expenditures are projected to be \$32,924,000. Expenditure and revenue data for the first two months of the fiscal year are provided below.

Revenue Sources Table: FY 2023/2024

Source	Amount	Percentage
Licensing	\$5,547,498	89%
Cost Recovery	\$192,309	3%
Citation Fines	\$462,586	8%
Interest	\$0	0%

Further, the Board estimates it has expended \$4,528,200 during this two-month timeframe. The largest expenditure categories are detailed below.

Expenditures Table: FY 2023/2024

Source*	Amount	Percentage
Personnel	\$3,351,700	74%
Pro rata	\$1,070,900	24%
Facilities Operations	\$91,700	2%

<sup>\*</sup>Billing from the Office of the Attorney General and Office of Administrative Hearings is generally delayed. Expenditures for these two expenditures are not yet available for this fiscal year.

#### **Fund Condition**

Below is a summary of the Analysis of Fund Condition prepared by the department.

#### **Fund Condition Table**

Fiscal Year	Fund Balance	Months in Reserve*
2021/2022	\$13,847,000	5.1
2022/2023	\$17,251.000	6.2
2023/2024	\$19,728,000	6.8
2024/2025	\$18,144,000	6.1
2025/2026	\$15,537,000	5.1

<sup>\*</sup>Business and Professions Code section 4400 (p) provides that it is the intent of the Legislature that, in setting fees, the Board shall seek to maintain a reserve in the Board's fund equal to approximately one year's operating expenditures.

**Attachment 1** includes the Analysis of Fund Condition prepared by the department and detailed budget charts.

#### b. Board Member Attendance Information and Mail Vote Information

#### Board Member Attendance Information

**Attachment 2** includes a summary of Board member attendance at Committee and Board meetings for FY 2022/23 and FY 2023/24.

#### Mail Vote Information

**Attachment 3** includes member participation in the mail vote process for FY 2022/23 and FY 2023/24.

#### c. Personnel Update

The Board currently has 14 vacant positions detailed below.

- 6.5 Inspector positions
- 4.5 Licensing positions
- 1 Enforcement position
- 2 Administration positions, including a Chief of Enforcement position.

<b>4</b> includes a list	O		

d. Future Meeting Dates

Prepared 10.20.23

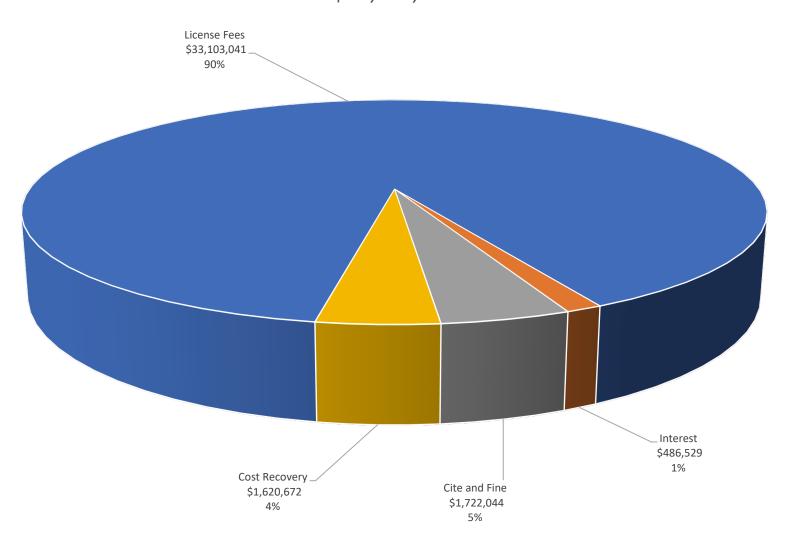
2023 B	Budget	Act	w/FM	3 Pro	jections
--------	--------	-----	------	-------	----------

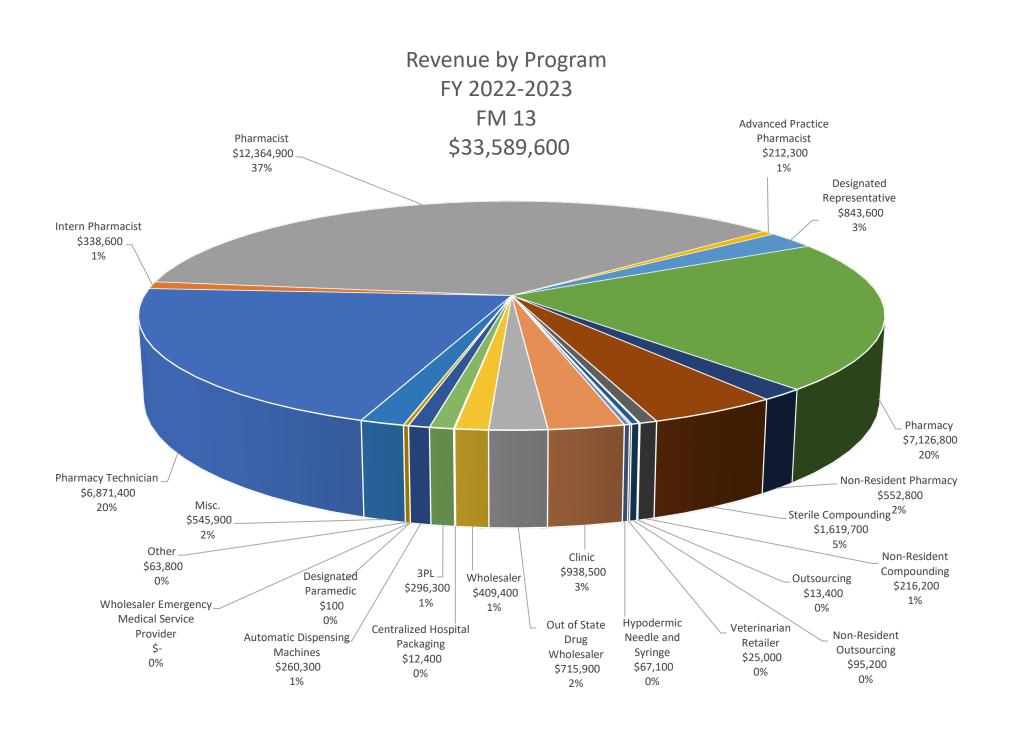
Prior Year Adjustment \$ Adjusted Beginning Balance \$13,8  REVENUES, TRANSFERS AND OTHER ADJUSTMENTS  Revenues \$121200 - Delinquent fees \$28,0 4127400 - Renewal fees \$28,0 4129200 - Other regulatory fees \$1,9 4129400 - Other regulatory licenses and permits \$4,5 4143500 - Miscellaneous Services to the Public \$4163000 - Income from surplus money investments \$4	8 \$ \$855 \$ \$ 264 \$ 932 \$ \$ 516 \$	28,000	\$ - \$ 18,626 \$ 215	\$ 19,728 \$ - \$ 19,728	\$ 18,144 \$ - \$ 18,144
Adjusted Beginning Balance \$ 13,8  REVENUES, TRANSFERS AND OTHER ADJUSTMENTS  Revenues  4121200 - Delinquent fees \$ 22,000 and 127400 - Renewal fees \$ 28,000 and 129200 - Other regulatory fees \$ 1,900 and 129400 - Other regulatory licenses and permits \$ 4,500 and 143500 - Miscellaneous Services to the Public \$ 4163000 - Income from surplus money investments \$ 4,500 and 15,500 and 15	264 \$ 080 \$ 932 \$ 516 \$	5 269 5 28,000	\$ 18,626 \$ 215	•	
REVENUES, TRANSFERS AND OTHER ADJUSTMENTS  Revenues  4121200 - Delinquent fees  4127400 - Renewal fees  4129200 - Other regulatory fees  4129400 - Other regulatory licenses and permits  4143500 - Miscellaneous Services to the Public  4163000 - Income from surplus money investments	264 \$ 080 \$ 932 \$ 516 \$	5 269 5 28,000	\$ 215	\$ 19,728	\$ 18,144
Revenues 4121200 - Delinquent fees \$ 2 4127400 - Renewal fees \$ 28,0 4129200 - Other regulatory fees \$ 1,9 4129400 - Other regulatory licenses and permits \$ 4,5 4143500 - Miscellaneous Services to the Public \$ 4163000 - Income from surplus money investments \$ 4	080 \$ 932 \$ 516 \$	28,000	•		
4121200 - Delinquent fees       \$ 2         4127400 - Renewal fees       \$ 28,0         4129200 - Other regulatory fees       \$ 1,9         4129400 - Other regulatory licenses and permits       \$ 4,5         4143500 - Miscellaneous Services to the Public       \$ 4         4163000 - Income from surplus money investments       \$ 4	080 \$ 932 \$ 516 \$	28,000	•		
4127400 - Renewal fees \$ 28,0 4129200 - Other regulatory fees \$ 1,9 4129400 - Other regulatory licenses and permits \$ 4,5 4143500 - Miscellaneous Services to the Public \$ 4163000 - Income from surplus money investments \$ 4	080 \$ 932 \$ 516 \$	28,000	•		
4129200 - Other regulatory fees \$ 1,9 4129400 - Other regulatory licenses and permits \$ 4,5 4143500 - Miscellaneous Services to the Public \$ 4163000 - Income from surplus money investments \$ 4	932 \$ 516 \$			\$ 215	\$ 215
4129400 - Other regulatory licenses and permits \$ 4,5 4143500 - Miscellaneous Services to the Public \$ 4163000 - Income from surplus money investments \$ 4	516 \$	01/7	\$ 27,673	\$ 27,673	\$ 27,673
4143500 - Miscellaneous Services to the Public \$ 4163000 - Income from surplus money investments \$ 4		2,167	\$ 932	\$ 932	\$ 932
4163000 - Income from surplus money investments \$ 4	0 4	4,367	\$ 4,011	\$ 4,011	\$ 4,011
·	2 \$	5 1	\$ -	\$ -	\$ -
4171400 Feebaat of unalgined about and unarrante	484 \$	S -	\$ 256	\$ 268	\$ 230
4171400 - Escheat of unclaimed checks and warrants \$	25 \$	18	\$ -	\$ -	\$ -
4171500 - Escheat Unclaimed Property \$	3 \$		\$ -	\$ -	\$ -
4172500 - Miscellaneous revenues \$	6 \$	5 4	\$ -	\$ -	\$ -
Totals, Revenues \$ 35,3	312 \$	34,831	\$ 33,087	\$ 33,100	\$ 33,063
TOTALS, REVENUES, TRANSFERS AND OTHER ADJUSTMENTS \$ 35,3	312 \$	34,831	\$ 35,487	\$ 33,100	\$ 33,063
TOTAL RESOURCES \$ 49,1	167 \$	52,082	\$ 54,113	\$ 52,828	\$ 51,207
Expenditures:					
1111 Department of Consumer Affairs Regulatory Boards, Bureaus, Divisions (State Operations) \$ 29,3	323 \$	30,981	\$ 31,910	\$ 32,868	\$ 33,854
9892 Supplemental Pension Payments (State Operations) \$ 6	659 \$	659	\$ 659	\$ -	\$ -
9900 Statewide General Administrative Expenditures (Pro Rata) (State Operations) \$ 1,9	934 \$	1,816	\$ 1,816	\$ 1,816	\$ 1,816
TOTALS, EXPENDITURES AND EXPENDITURE ADJUSTMENTS \$ 31,9	916 \$	33,456	\$ 34,385	\$ 34,684	\$ 35,670
FUND BALANCE					
Reserve for economic uncertainties \$ 17,2	251 \$	18,626	\$ 19,728	\$ 18,144	\$ 15,537
Months in Reserve	6.2	6.5	6.8	6.1	5.1

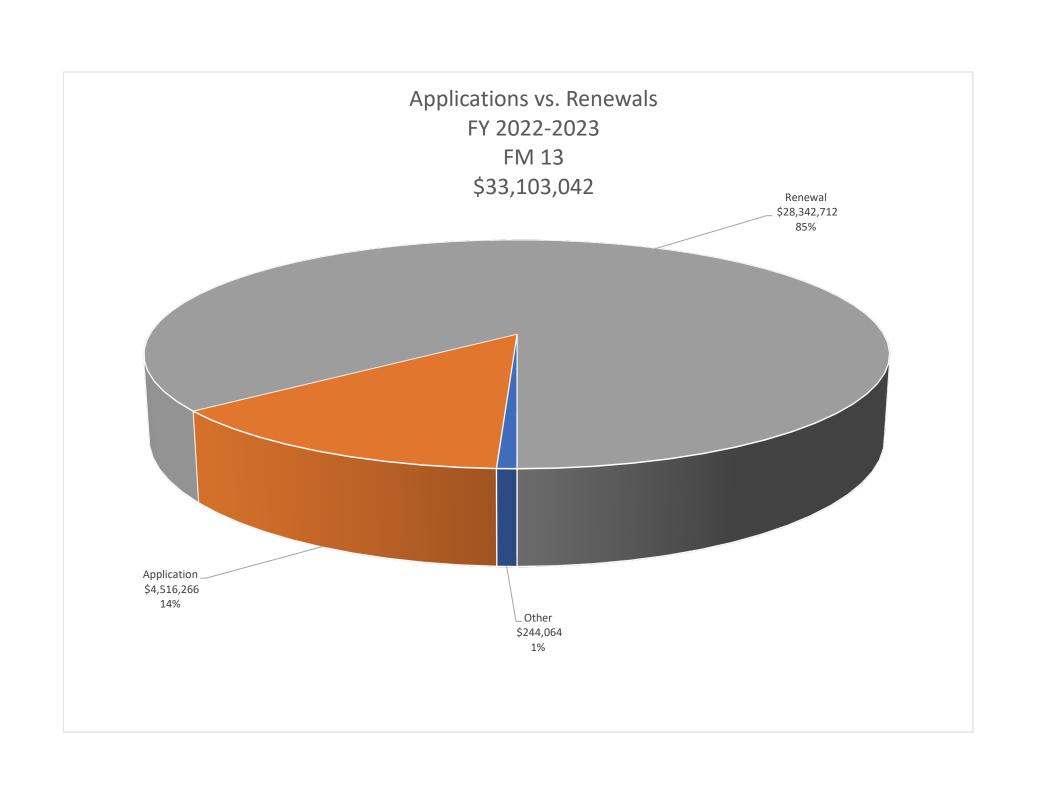
#### NOTES:

- 1. Assumes workload and revenue projections are realized in BY +1 and ongoing.
- 2. Expenditure growth projected at 3% beginning BY +1.
- 3. Current Year 2023-24 Expenditures includes Scheduled and Unscheduled Reimbursements.

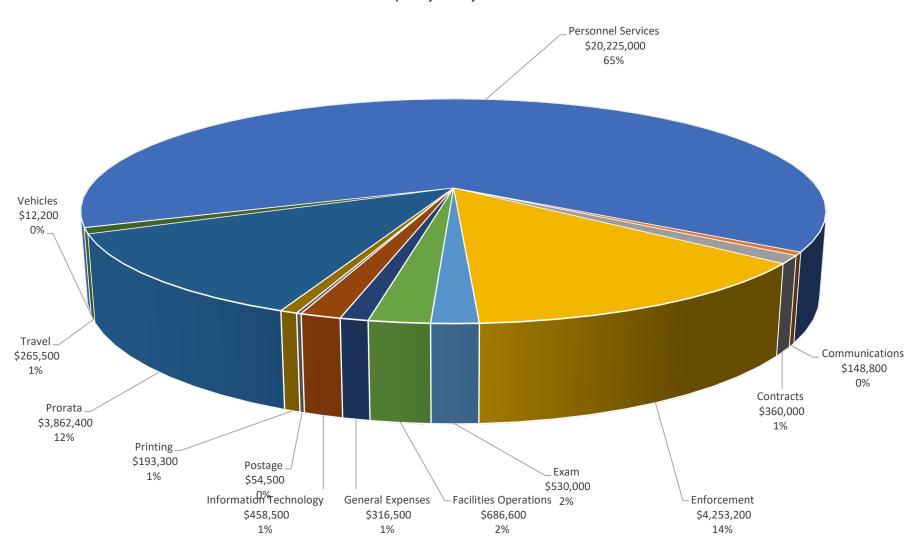
Origin of Revenue FY 2022-2023 FM 13 \$36,982,286

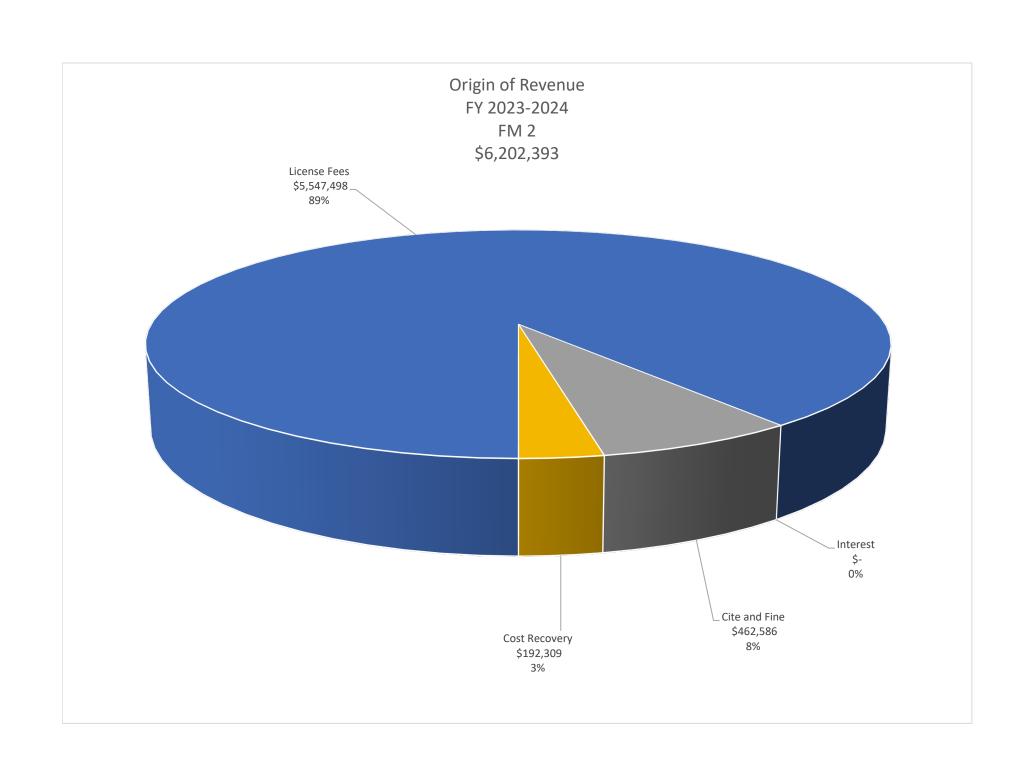


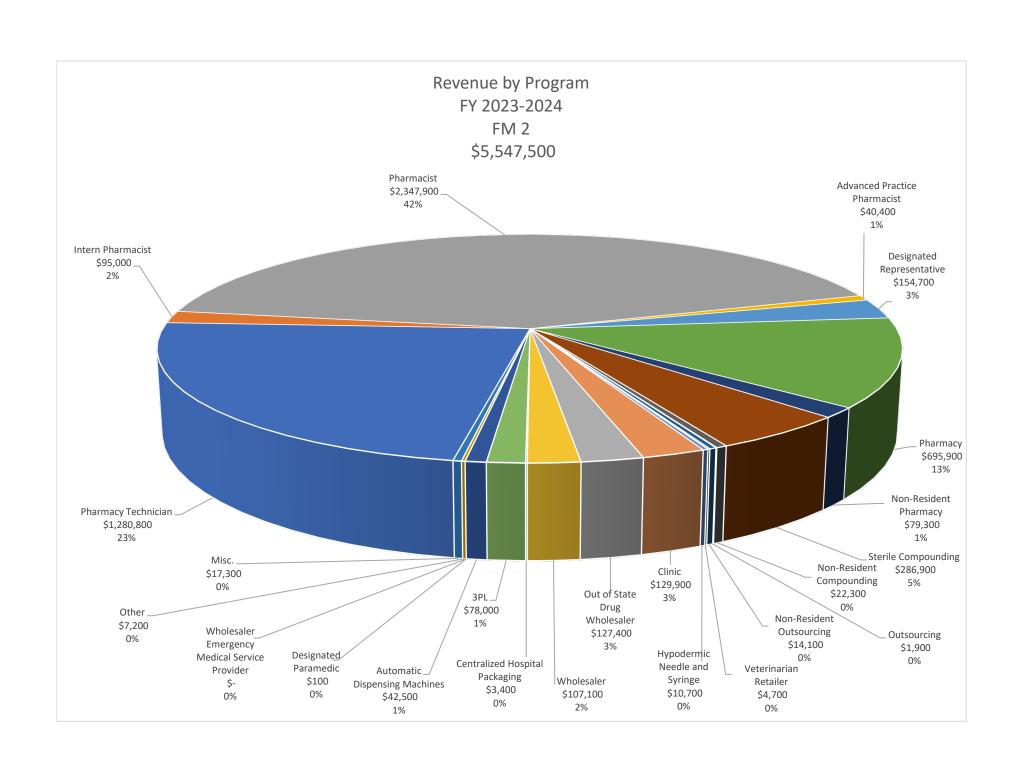


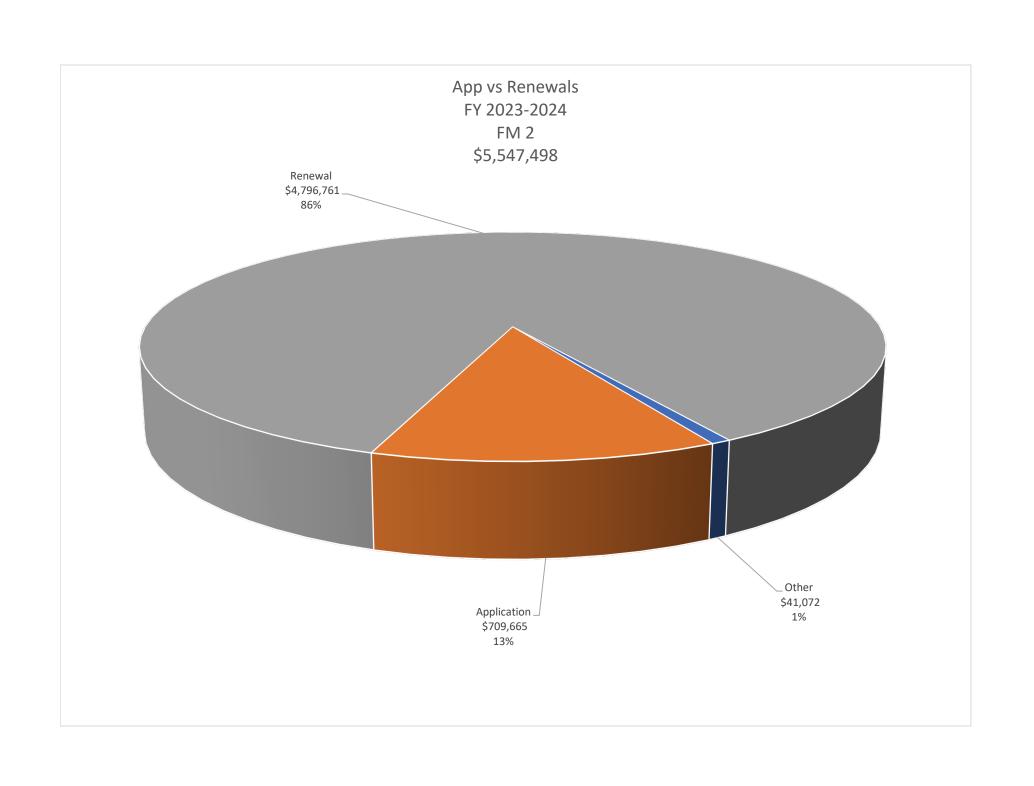


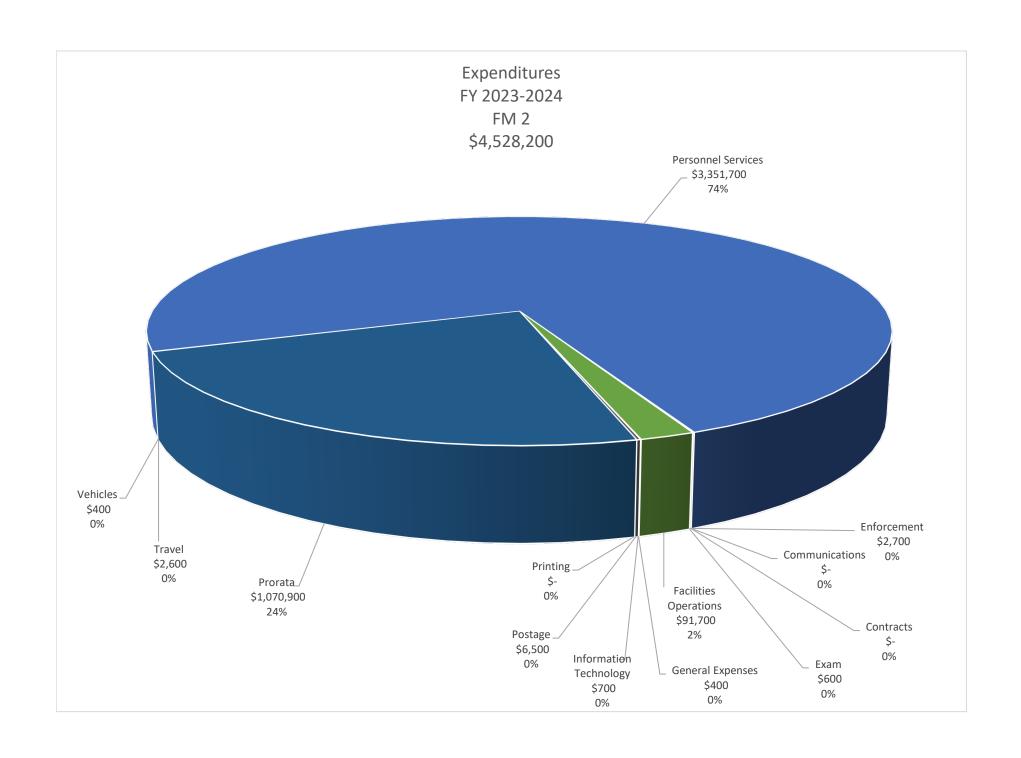
Expenditures
FY 2022-2023
FM 13
\$31,366,500











## Board Member Attendance Board Meetings – FY 2022/23

Board Member	7/27/22	7/28/22	8/25/22	9/14/22	9/21/22	10/25/22	10/26/22	12/14/22
Barker <sup>1</sup>			Х	X	Х	Х	Х	X
Cameron-Banks	Х	Χ		X				X
Chandler <sup>2</sup>						Х	Х	X
Crowley	Х	Χ	Х	X	Х	Х	Х	X
De La Paz	Х	Χ	Х	X	Х	Х		X
Jha <sup>2</sup>						Х	Х	X
Koenig	Х	Χ		X	Х	Х	Х	X
Oh	Х	Χ	Х	Х	Х	Х	Х	X
Patel	Х		Х			Х	Х	X
Sanchez	Х	Χ	Х	X		Х	Х	
Serpa	Х	Χ	Х	X		Х	Х	X
Thibeau	Х	Χ	Χ	Χ	Х	Х	Χ	X
Weisz	Χ	Χ	Χ					Χ

Board Member	2/6/23	2/7/23	3/15/23	4/19/23	4/20/23	5/17/23	6/21/23
Barker <sup>1</sup>	Х	Χ		Χ	Χ	Χ	Χ
Cameron-Banks	Х	Χ	Χ			Χ	Χ
Chandler <sup>2</sup>		Χ	Χ	Χ	Χ	Χ	Χ
Crowley	Х	Χ	Χ	Χ	Χ		Χ
De La Paz	Х	Χ	Χ	Χ	Χ	Χ	Χ
Jha <sup>2</sup>		Х	Χ	Χ	Χ	Χ	Χ
Koenig <sup>3</sup>			Χ	Χ	Χ	n/a	n/a
Oh	Х	Χ	Χ	Χ	Χ	Χ	Χ
Patel	Х	Χ				Χ	Χ
Sanchez4	Х	Χ		Χ	Χ	Χ	n/a
Serpa	Х	Χ	Χ	Χ	Χ	Χ	Х
Thibeau				Χ		Χ	Χ
Weisz	Х					Χ	

<sup>&</sup>lt;sup>1</sup> – denotes appointment to Board 6/24/22. <sup>2</sup> – denotes appointment to the Board 9/9/22. <sup>3</sup> – denotes no longer on the Board effective April 2023. <sup>4</sup> – denotes term with the Board ended 6/1/23.

#### **Board Member Attendance**

### Committee Meetings – FY 2022/23

Communication and Public Education Committee Meetings – FY 2022/23

Board Member	7/19/22	2/6/23
De La Paz	X	X
Jha	n/a	X
Koenig		
Sanchez	X	X
Thibeau	Χ	
Weisz	X	X

## Licensing Committee Meetings – FY 2022/23

<b>Board Member</b>	7/18/22	10/18/22	1/24/23	4/5/23
Cameron-Banks	Χ			
Chandler	n/a	n/a	n/a	X
Crowley	Χ	X	X	Χ
Oh	Χ	X	X	X
Patel	Χ	X		
Weisz			X	

### Enforcement Committee Meetings – FY 2022/23

Board Member	7/19/22	8/25/22	10/4/22	1/23/23	2/15/23	3/23/23	4/13/23
Barker <sup>1</sup>	X	Χ	X	Χ	X	Χ	X
Cameron-Banks	X	Χ	X		X		X
Oh	X	Χ	Х	Χ	Х	Х	X
Patel	Х	Χ	Х		Х	Х	
Sanchez			Х	Χ	Х		X
Serpa	X	X	X	X	X	X	X

 $<sup>^{1}</sup>$  – denotes appointment to Board 6/24/22.  $^{2}$  – denotes appointment to the Board 9/9/22.  $^{3}$  – denotes no longer on the Board effective April 2023.  $^{4}$  – denotes term with the Board ended 6/1/23.

Legislation and Regulation Committee Meetings – FY 2022/23

Board Member	7/18/22	4/19/23
Chandler	n/a	X
Crowley	X	X
De La Paz	X	X
Jha	n/a	X
Oh	X	n/a
Serpa	X	X
Thibeau	X	X

### Medication Error Reduction and Workforce Committee Meetings – FY 2022/23

Board Member	9/14/22	11/16/22	3/8/23	6/7/23
Crowley	X	X	X	Χ
Koenig <sup>3</sup>	X			n/a
Oh	X	X	X	X
Patel	X	X	X	X
Thibeau	X	X	X	X

### Standard of Care Ad Hoc Committee Meetings – FY 2022/23

<b>Board Member</b>	8/25/22	10/25/22	11/16/22	2/1/23	5/3/23
Barker <sup>1</sup>	Χ	Χ	Χ	Χ	X
Cameron-Banks	X		X		
Crowley	Χ	Χ	Χ	Χ	Χ
Oh	X	Χ	Χ	X	
Serpa	Х	Χ	Х	X	Χ
Thibeau	Χ	Χ		Χ	Χ

<sup>&</sup>lt;sup>1</sup> – denotes appointment to Board 6/24/22. <sup>2</sup> – denotes appointment to the Board 9/9/22. <sup>3</sup> – denotes no longer on the Board effective April 2023. <sup>4</sup> – denotes term with the Board ended 6/1/23.

## Board Member Attendance Board Meetings – FY 2023/24

Board Member	8/30/23	9/12/23
Barker	Χ	Χ
Cameron-Banks	Χ	Χ
Chandler		Χ
Crowley	Χ	Χ
De La Paz		Χ
Jha	Χ	Χ
Oh	Χ	Χ
Patel	Χ	Χ
Serpa	Χ	Χ
Thibeau	Χ	Χ
Weisz	Χ	

## Board Member Attendance Committee Meetings – FY 2023/24

Communication and Public Education Committee Meetings – FY 2022/23

Board Member	7/19/23
Barker	Χ
De La Paz	X
Jha	
Thibeau	
Weisz	X

## Board Member Attendance Committee Meetings – FY 2023/24

Licensing Committee Meetings - FY 2023/24

Board Member	7/19/23	10/18/23
Barker	X	Χ
Chandler	X	
Crowley	Х	Х
Oh	Х	Χ
Patel	Х	Х
Weisz	Х	Х

Enforcement Committee Meetings - FY 2023/24

Board Member	7/18/23	10/19/23
Barker	Х	Χ
Cameron-Banks	Х	
Oh	Х	Х
Patel	Х	Х
Serpa	Х	Х

Legislation and Regulation Committee Meetings – FY 2023/24

Board Member	7/18/23
Chandler	X
Crowley	X
De La Paz	X
Jha	X
Oh	X
Serpa	X
Thibeau	

## **Board of Pharmacy**

## Mail Vote Participation - FY 2022/23

	July - Sept	Oct - Dec	Jan - March	Apr - Jun	Total
Board Member	(62)	(68)	(54)	(54)	(238)
Barker	1	67	54	48	170
Cameron-Banks	0	9	0	4	13
Chandler*	n/a	49	53	54	156
Crowely	62	69	53	54	238
De La Paz	22	12	5	0	39
Jha*	n/a	49	44	48	141
Koenig**	43	35	22	0	100
Oh	62	68	54	54	238
Patel	62	50	50	53	215
Sanchez***	53	61	39	39	192
Serpa****	62	57	53	54	226
Thibeau	58	56	53	53	220
Weisz	45	44	42	12	143

<sup>\*</sup>Chandler/Jha: Appointed 9/10/2022

<sup>\*\*</sup> Koenig resigned mid-April

<sup>\*\*\*</sup>Sanchez term ended 6/1/2023

<sup>\*\*\*\*</sup>Serpa received only 58 mail ballots due mail votes being sent to wrong email

## **Board of Pharmacy**

## Mail Vote Participation - FY 2023/24

Board Member	July - Sept (61)	Oct - Dec	Jan - March	Apr - Jun	Total (238)
Barker	49	0	0	0	49
Cameron-Banks	12	0	0	0	12
Chandler	61	0	0	0	61
Crowely	60	0	0	0	60
De La Paz	0	0	0	0	0
Jha	58	0	0	0	58
Oh	61	0	0	0	61
Patel*	60	0	0	0	60
Serpa	61	0	0	0	61
Thibeau	60	0	0	0	60
Weisz	17	0	0	0	17

<sup>\*</sup>Patel received only 60 mail ballots

#### **Proposed Meeting Dates 2024**

January 22 – Licensing Committee

January 22 – Communication and Public Education Committee (rescheduled from February 7)

January 23 – Enforcement and Compounding Committee

February 8 – Board Meeting (Changed to one-day meeting)

March 13 – Board Meeting (Petitioners)

April 10 – Licensing Committee

April 11 – Enforcement and Compounding Committee

April 11 – Legislation and Regulation Committee

April 24 – 25 - Board Meeting (Anticipated 1:00 p.m. start time on April 24)

May 8 – Board Meeting (Petitioners)

June 20 – Board Meeting (Petitioners)

July 17 – Enforcement and Compounding Committee

July 17 – Legislation and Regulation Committee

July 18 – Licensing Committee

July 18 – Communication and Public Education Committee

July 31 – Aug 1 – Board Meeting (Anticipated 1:00 p.m. start time on July 31)

September 12 – Board Meeting (Petitioners)

October 16 – Enforcement and Compounding Committee

October 17 - Licensing Committee

November 6– Board Meeting (Changed to a one-day meeting)

December 4 – Board Meeting (Sunset Report & Petitioners) Possibly December 5<sup>th</sup> if deemed necessary

Revised 10.23.2023